## NEPC CORPORATE DEFINED BENEFIT FLASH POLL

## **COVID-19: MARKET VIEWS AND ACTIONS**

March 2020



BOSTON | ATLANTA | CHARLOTTE | CHICAGO | DETROIT | LAS VEGAS | PORTLAND | SAN FRANCISCO

The information contained herein is NEPC's proprietary information. This information cannot be shared with any other party without NEPC's express written permission.



Response		% of Respondents
No chance of occurring		0.00%
		0.00%
Unlikely but possible (25% probability)		27.0%
		15.6%
Possible (50% probability)		48.7%
		50.0%
Likely to occur (greater than 75% probability)		24.3%
		34.4%
Source: NEPC Corporate Defined Benefit (DB) Flash Poll which includes 70 participating plans, including both NEPC clients and other organizations. Data is as of		Plans Under \$1B in Assets
March 13, 2020.		Plans Over \$1B in Assets

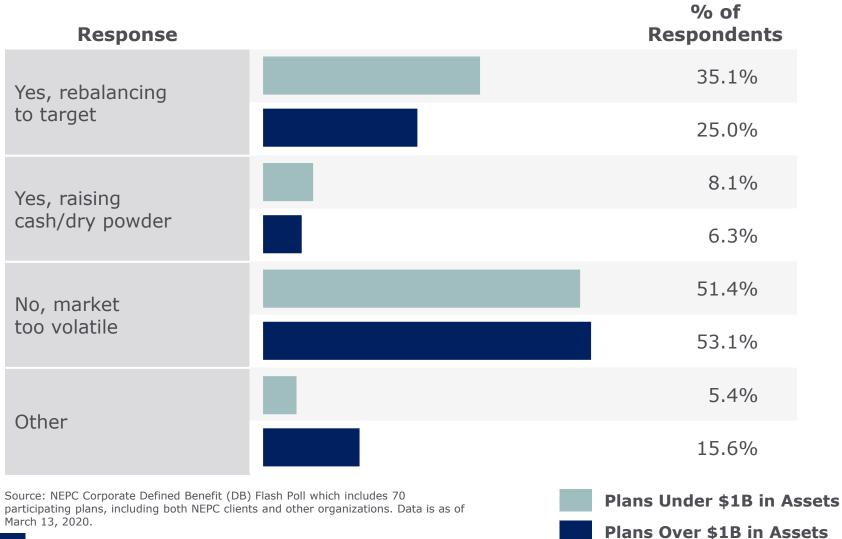


What are your thoughts regarding the likelihood of negative interest rates in the U.S.?

Response		% of Respondents
No chance of occurring		13.5%
		12.5%
Unlikely but possible (25% probability)		67.6%
		68.8%
Possible (50% probability)		18.9%
		15.6%
Likely to occur (greater than 75% probability)		0.0%
		3.1%
Source: NEPC Corporate Defined Benefit (DB) Flash Poll which includes 70 participating plans, including both NEPC clients and other organizations. Data is as of		Plans Under \$1B in Assets
March 13, 2020.	Plans Over \$1B in Assets	

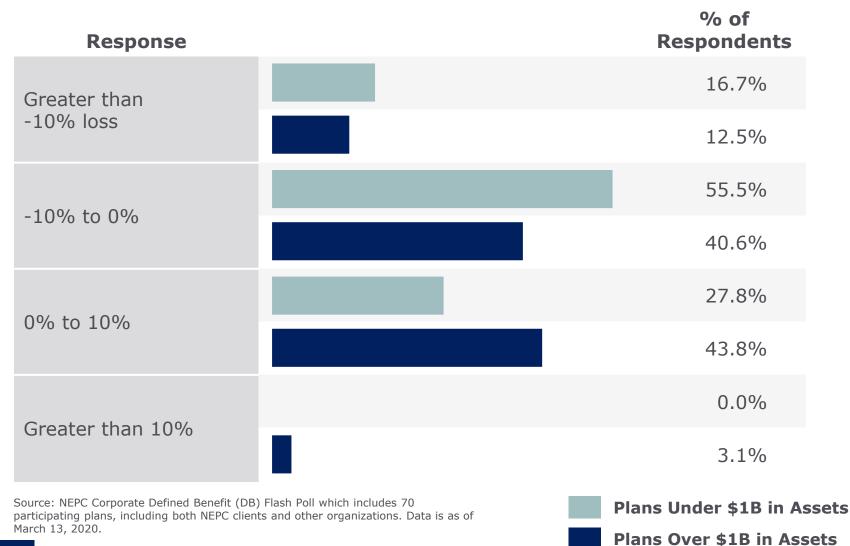


Are you taking any actions in your defined benefit pension plan given the market volatility due to COVID-19?



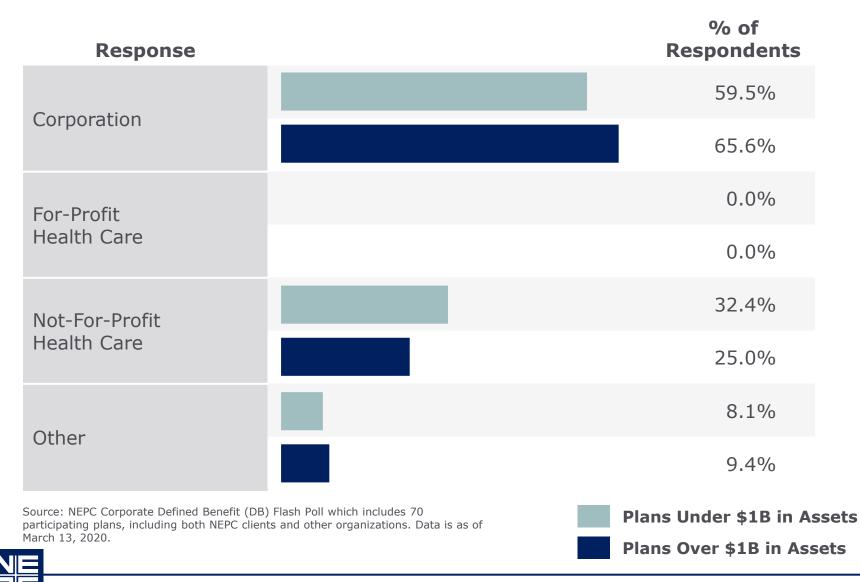






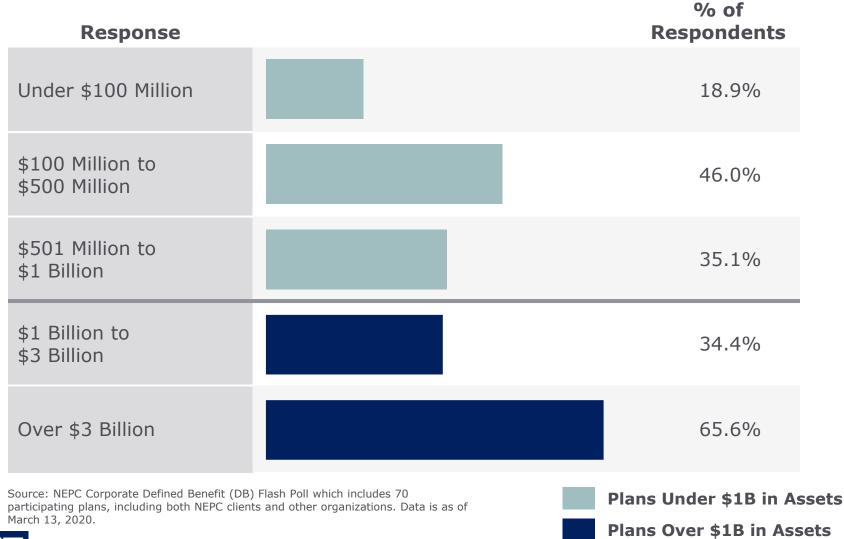
NE

**Q5** What best describes the focus of your organization?



6

**What was the asset size of your defined benefit** pension plan as of December 31, 2019?





## **Disclaimers and Disclosures**

- The opinions presented herein represent the good faith views of NEPC as of the date of this presentation and are subject to change at any time.
- The comments provided herein should be considered a general overview and do not constitute investment advice, are not predictive of any future market performance, are not provided as a sales or advertising communication, and do not represent an offer to sell or a solicitation of an offer to buy any security.
- Information used to prepare this report was obtained directly from various external sources. While NEPC has exercised reasonable professional care in preparing this report, we cannot guarantee the accuracy of all source information contained within or the completeness of such information.
- NEPC does not generally provide legal, regulatory or tax advice. Please consult your attorney or tax advisor for assistance as needed.
- This report may contain confidential or proprietary information and may not be copied or redistributed to any party not legally entitled to receive it.

